

Production Tolerances

Plastic conveyor belts

Mentioned tolerances refer to manufacturing tolerances upon further processing by noltewerk. If semi-finished products are not further processed by noltewerk production, the manufacturing tolerances of semi-finished products may differ to noltewerk manufacturing tolerances.

In case of sub-measures (measuring chain) each individual tolerance is added to the overall measure (e.g. from \pm 0.3 to \pm 0.6 mm).

Limits for belt widths

Belt width [mm]		Tolerances [mm]
≥ 220	- ≤ 400	±4,0
> 400	- ≤ 800	±5,0
> 800	- ≤ 1.200	±6,0
> 1.200	- ≤ 1.600	±7,0
> 1.600	- ≤ 2.000	±8,0
> 2.000	- ≤ 4.000	±10,0

Limits for belt length (endless)**1

Centre length of belt [mm]	Tolerances [%]
≥ 800 - ≤ 1.500	±1,15
> 1.500 - \le 2.500	±0,85
> 2.500 - ≤ 5.000	±0,75
> 5.000 - ≤10.000	±0,70
> 10.000	±0,65

Limits for belt length (open)*1

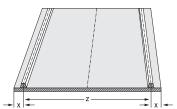
Tolerances [%]	
±0,65	

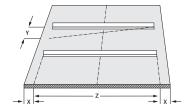
¹ Lengths measured when slack. Limit applies to smooth belts; larger deviations may occur if the belts are sub-sequently mechanically or thermally treated, e.g. by applying cleats, V-ledges

Limits for profile centre-to-centre distances

Limits for profite term	ue-to-centi			
Belt width [mm]	Tolerances [mm]*2		Dalt width [mana]	Tolerance [mn
Bett width [illin]	х	z	Belt width [mm]	у
≤ 500	±2,0	±4,0	≤ 300	2
> 500 - ≤ 1.500	±3,0	±6,0	> 300 - ≤ 600	3
> 1.500 - ≤ 3.500	±4,0	±8,0	> 600 - ≤ 1.000	4
> 3.500 - ≤ 4.000	±5,0	±10,0	> 1.000	0,5 %
> 4.500	±6,0	± 12,0		

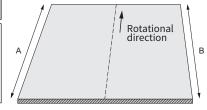
^{*&}lt;sup>2</sup>Variations in tolerance possible on request





Limits of left and right edge of the belt*3

Centre length of belt [mm]	Tolerances [%]
Difference between left and right Edge of belt (both endless as well as open lengths)	max. ±0,1



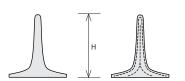
Lateral drift tracking *4 (following DIN EN ISO 14890)

Belt width [mm]	Belt width [mm]
≤ 800	±40
> 800	± 5% (max. 75)

^{*4}Prerequisite is a correctly aligned system with centred load

Height tolerance cleats

Туре	Tolerances [mm]
Solid material cleats	max. ±2
Fabric-reinforced cleats	max. ±5



All information based on current knowledge and experience. Information provided shall not exempt the contractor or user from conducting own tests. A legally binding warranty as to product features or its suitability for specific purposes may not be derived therefrom. Compliance with any proprietary rights as well as existing laws or regulations is the responsibility of the recipient of our products. No liability assumed for printing and any other errors. Technical data subject to change without notice. Reproduction or duplication of this document or its contents - whole or in part - is only permitted with express approval by noltewerk. As of 0224



^{*3} For lengths < 5 m = max. ± 5 mm